
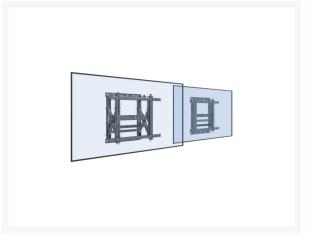


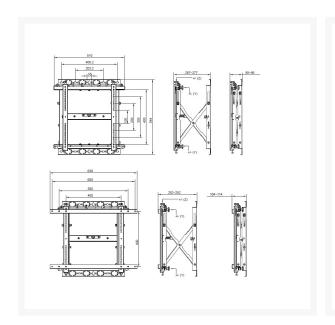
650325 43"-70" Push-In Pop-Out TV Wall Mount Bracket

Product Images











Short Description

- Compatible with landscape and portrait mounting
- Push-In Pop-Out for easy access and after service
- Modular mount with unlimited video display configurations
- Built-in Cable management
- Max VESA: 600 x 400
- Max Loading weight: 50kgs

Description

The equip® Push-In Pop-Out TV Mount Bracket is a mounting solution quick to install, and easy to configure. This is a professional mount focusing on single or multiple screen installations, easy and fast installation and simplified maintenance. The Push-In Pop-out feature gives easy-access to any display for quick serviceability, especially at video wall applications. This is one of the major functions needed when building a video wall mounting solution or when integrating a single screen into the wall

Harmonized System (HS) code	852990
Customs product code (TARIC)	8529909700
Approval and Compliance	RoHS
Package Contents	650325 Manual screws kits
Color	Black
EAN	4015867207956
Model Number	650325
Anti-theft	No
Cable management	Yes
Bracket type	Pop Out
Distance to wall (Profile)	110~295mm
Load Capacity (kg)	50KG
Material	Stainless Steel
Pan (Swivel) range	+180° ~ -180°
Screens support quantity	1
Support Curved TV (Monitors)	No
Tilt range	0° ~ 10°
VESA compatibility	200x200,300x200,300x300, 400x200,400x400,400x600, 600x400
Mount	Wall mount
Dimensions (W x D x H)	545 x 310 x 610 mm
Product weight (kg)	14

3 10/23/24

